

TRUE FOOD SERVICE EQUIPMENT, INC. • 2001 East Terra Lane • O'Fallon, Missouri 63366-4434 ph. 636.240.2400 • toll free 800.325.6152 • fax 636.272.2408 • parts fax 636.272.9471 • www.truemfg.com

Project Name		Location	LOCATION				
Ітем #		QTY	QTY MODEL #				
	CEDIE(STR1R-1S-HC				
SPEC SERIES [®] REACH-IN SOLID SWING DOOR REFRIGERATORS WITH HYDROCARBON REFRIGERANT						Stainless steel door, front & sides.	
models STR1R-1S-HC STA1R-1S-HC STG1R-1S-HC						Stainless steel side walls, back, floor, door liner, & ceiling.	
		-			Shelving	(1) Interior kit option included per full section, factory	

	STA1R-1S-HC						
Exterior Stainless steel door, front & sides.							
Interior	Aluminum side walls & back. Stainless steel floor & ceiling.						
Shelving	(3) Heavy duty, chrome plated, wire shelves per section.						

installed.

STG1R-1S-HC						
Exterior	Stainless steel door & front, with matching aluminum sides.					
Interior	Aluminum side walls & back. Stainless steel floor & ceiling.					
Shelving	(3) Heavy duty, PVC coated, wire shelves per section.					

SPECIFICATIONS									
Dimensions in. mm.									
271⁄2	699								
33¾	858								
77¾	1975								
U.S.	International								
1⁄4	N/A								
3.8	N/A								
115/60/1									
5-15P									
9 ft.	2.74 M.								
	in. 271/2 333/4 773/4 U.S. 1/4 3.8 115/60/1 5-15P								



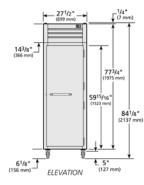
* Height does not include 61%" (156 mm) for castors or 6" (153 mm) for optional legs. Height does not include 1/4" (7mm) for system mechanical components. † Depth does not include 11/2 for door handle.


Specifications subject to change without notice.	
Chart dimensions are rounded up to the nearest 1/8" (millimeters rounded up to the next whole number).	

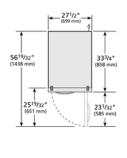


-	
-ijeno,	-
	Ľ
12	t
	1.

plan view







PLAN VIEW



	TRUE FOC	D SERVICI	E EQUIPME	NT, INC. •	2001 E	ast Terra l	_ane • C)'Fallon, I	Missouri (53366-4	4434
ph. 636.24	40.2400 • to	ll free 800	.325.6152 •	fax 636.2	72.2408	8 • parts fa	ax 636.2	272.9471	• www.tr	uemfg.	.com

MODEL #

Project Name

Ітем #

SPEC SERIES®

REACH-IN SOLID SWING DOOR REFRIGERATORS WITH HYDROCARBON REFRIGERANT

models

STR1R-1S-HC

STG1R-1S-HC

standard features

REFRIGERATION SYSTEM

- Factory engineered, self-contained, capillary tube system using environmentally friendly R290 hydrocarbon refrigerant that has zero (0) ozone depletion potential (ODP), & three (3) global warming potential (GWP).
- High capacity, factory balanced refrigeration system that maintains cabinet temperatures of 33°F to 38°F (.5°C to 3.3°C) for the best in food preservation.
- State of the art, electronically commutated evaporator and condenser fan motors. ECM motors operate at higher peak efficiencies and move a more consistent volume of air which produces less heat, reduces energy consumption and provides greater motor reliability.
- Top mounted refrigeration system with evaporator positioned out of food zone to maximize capacity.
- Electronic control.

CABINET CONSTRUCTION

- Insulation entire cabinet structure and solid door are foamed-in-place using a high density, polyurethane insulation that has zero ozone depletion potential (ODP) and zero global warming potential (GWP).
- 5" (127 mm) diameter plate castors locks provided on front set.

DOOR

• Lifetime guaranteed bolt style door lock standard.

• Lifetime guaranteed heavy duty all metal working door handle.

LOCATION

QTY

STA1R-1S-HC

- Positive seal self-closing door with 120° stay open feature. Lifetime guaranteed external cam lift door hinges, four (4) per door section.
- Magnetic door gaskets of one piece construction, removable without tools for ease of cleaning.

LIGHTING

• LED interior lighting, safety shielded.

MODEL FEATURES

- Exterior digital temperature display, available with either °F or °C.
- Evaporator epoxy coated to
 eliminate the potential of corrosion
 Guide an evaluation of the second sec
- Curb mounting ready.
- NSF/ANSI Standard 7 compliant for open food product.

ELECTRICAL

• Unit completely pre-wired at factory and ready for final connection to a 115/60/1 phase, 15 amp dedicated outlet. Cord and plug set included.

OPTIONAL FEATURES/ ACCESSORIES

(upcharge & lead times may apply)

- 6" (153 mm) standard legs.
- 6" (153 mm) seismic/flanged legs.
- 6" (153 mm) stainless steel legs.
- Field reversible hinge.
- Additional shelves.
- Stainless back. (STR, STA, STG)
- Security package.

SHELVING KIT OPTIONS

- STR series kits factory installed at no charge. STA & STG series kits field installed, upcharge applies, lead times may apply.
- Kit #1: Nine (9) sets of #1 type tray slides and pilasters (field installed), bottom support of one (1) 18"L x 26"D (458 mm x 661 mm) pan or two (2) 14"L x 18"D (356 mm x 458 mm) pans.
- Kit #2: One (1) set half-section #2 steel rod tray slides and pilasters (field installed), rim support of one (1) 18"L x 26"D (458 mm x 661 mm) pan.
- Kit #3: Six (6) sets of universal type tray slides and pilasters (field installed), bottom support of one (1) 18"L x 26"D (458 mm x 661 mm) pan, two (2) 14"L x 18"D (356 mm x 458 mm) pans or two (2) 12"L x 20"D (305 mm x 508 mm) pans.
- Kit #4: Three (3) chrome shelves 26 ⁵/₁₆ "L x 21 ⁹/₁₆ "D (669 mm x 548 mm). Optional wall mounted shelf support pilasters (field installed) with four (4) shelf clips per shelf available; adjustable on ¹/₂" (13 mm) increments (must order at time of cabinet order).
- Additional kit option components available individually.



METRIC DIMENSIONS ROUNDED UP TO THE NEAREST WHOLE MILLIMETER SPECIFICATIONS SUBJECT TO CHANGE WITHOUT NOTICE

KCL	Model	Elevation	Right	Plan	3D	Back
V	ST()1R-1S-HC					



AIA #